Continuous measurements of atmospheric oxygen and carbon dioxide on a North Sea gas platform Ingrid Luijkx, R.E.M. Neubert, S. van der Laan, H.A.J. Meijer Centre for Isotope Research, University of Groningen, the Netherlands AMTD 2, 1693-1724, 2009

Outline

- Measurement site description
- Instrumental setup
- Measurement precision
- Initial results of continuous onsite measurements at F3 North Sea Platform

Measurement site: general information

F3 North Sea Platform

- 54°51′N, 4°44′E
- 200 km from land
- Oil and gas platform
- Air inlet on South-West corner,
 46 meters above sea-level
- North Sea depth 44 meters






-Norway

Measurement site: additional equipment



- Flask AutoSampler (Neubert et al., 2004)
- Meteorological facilities








CO₂ Experts Meeting Jena

Outline

- Measurement site description
- Instrumental setup
- Measurement precision
- Initial results of continuous onsite measurements at F3 North Sea Platform






O₂: Oxzilla II similar to e.g. Stephens et al. (2007), Thompson et al. (2007) and Patecki & Manning (2007).

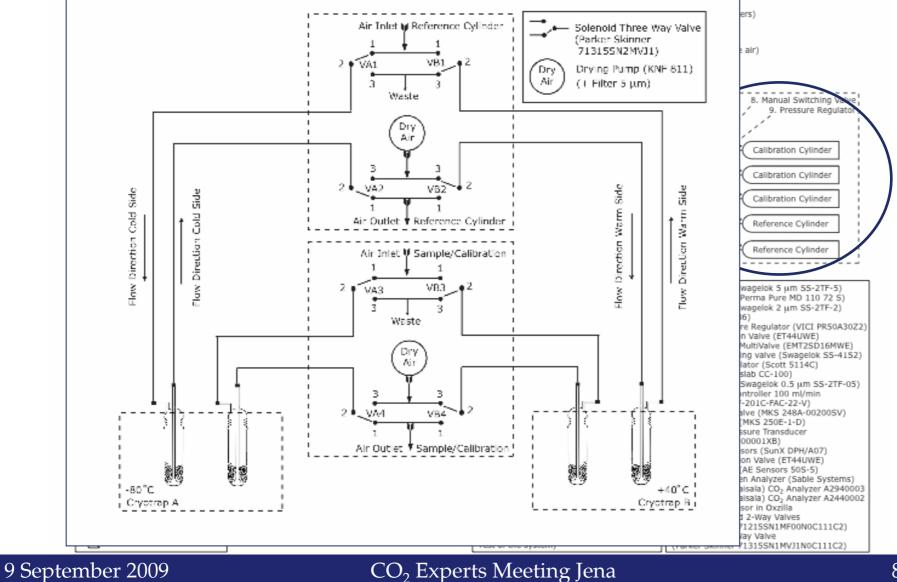


 CO₂: Vaisala CarboCap Infrared absorption, use two in differential mode to increase accuracy



Oxzilla + Vaisala = Oxzala





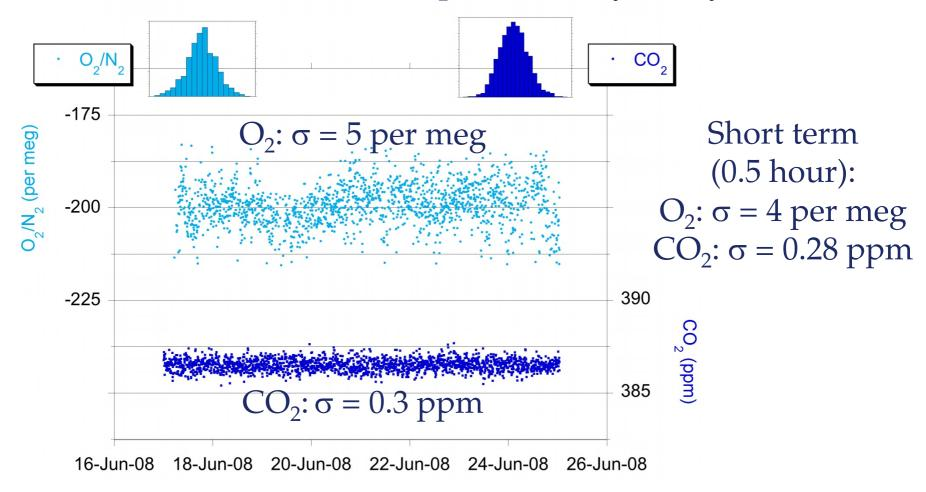
- Calibration of all working and reference cylinders is performed in our lab, using Air Optima.
- Until now local Groningen scale.
- The Air Optima measurements have recently been transferred to Scripps scale. F3 data in this presentation is however still on local scale.

Outline

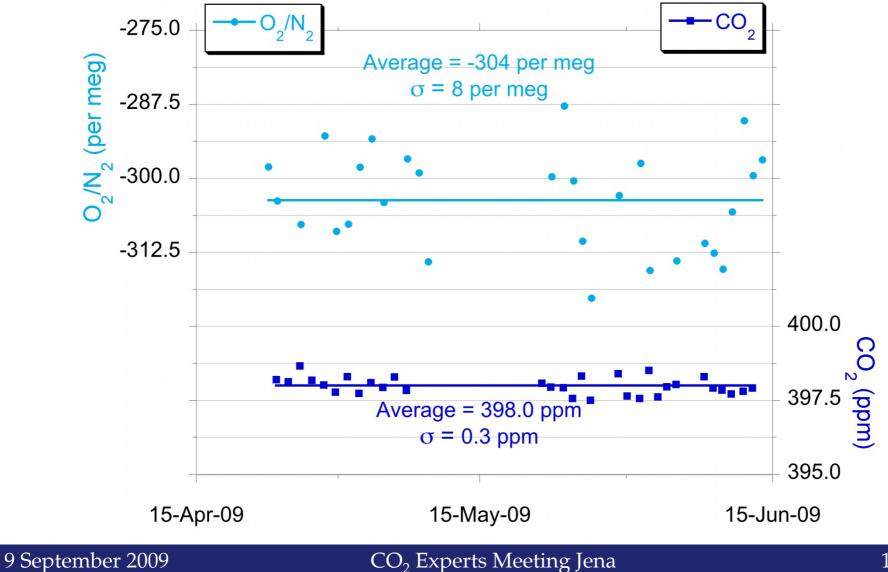
- Measurement site description
- Instrumental setup
- Measurement precision
- Initial results of continuous onsite measurements at F3 North Sea Platform

Measurement precision: Lab tests

Lab results have shown adequate stability (9 days):



Measurement precision: Target

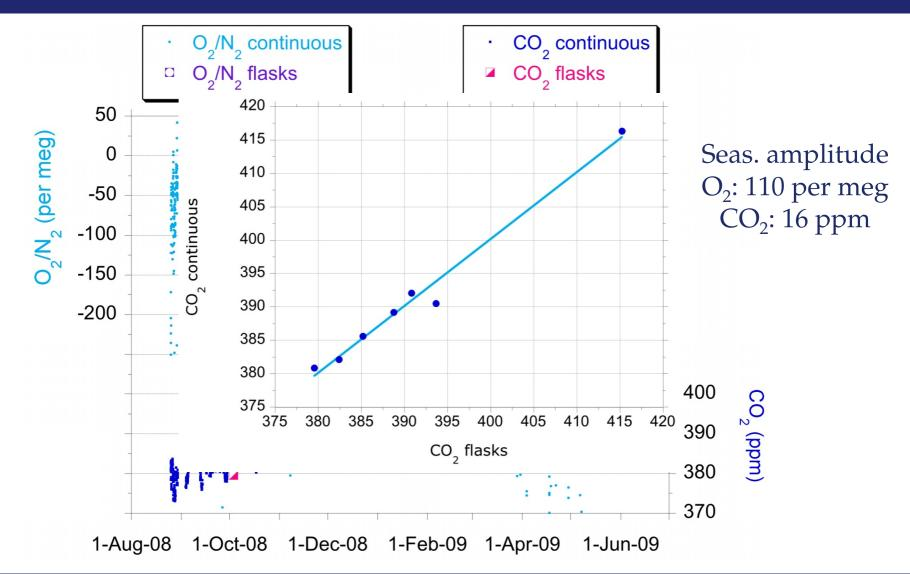


12/22

Outline

- Measurement site description
- Instrumental setup
- Measurement precision
- Initial results of continuous onsite measurements at F3 North Sea Platform

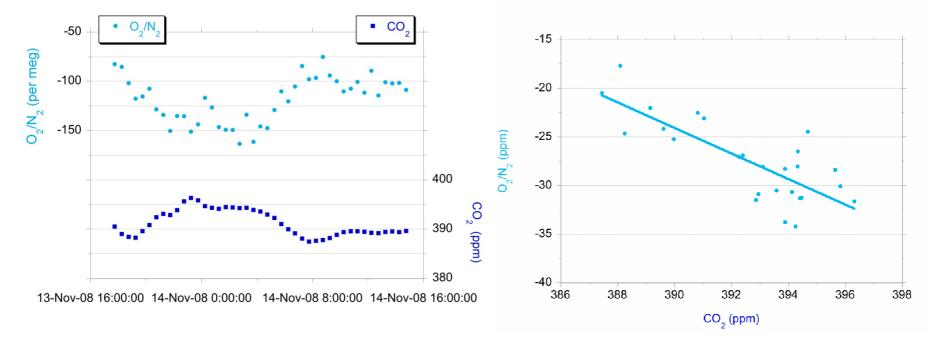
- Measurement system installed on F3 platform in August 2008.
- Continuous measurements at F3 platform started in September 2008.
- First preliminary results:



CO₂ Experts Meeting Jena

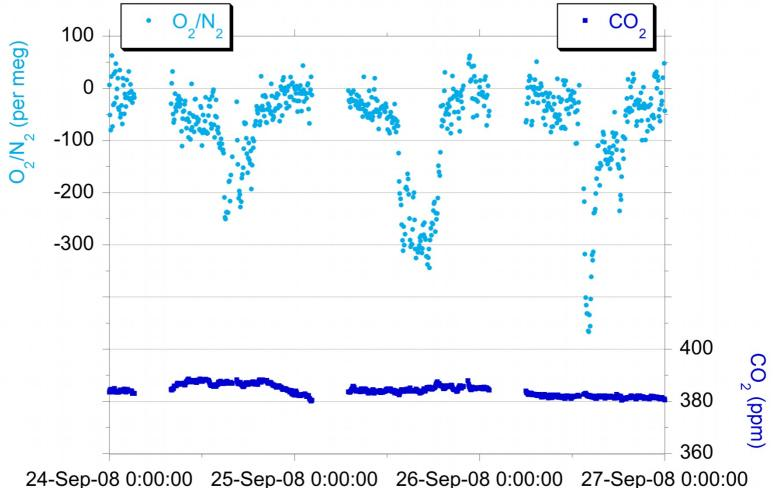
9 September 2009

Small scale event:



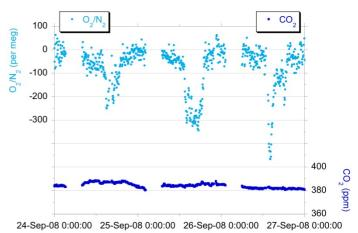
Oxidative ratio 1:-1.31±0.09

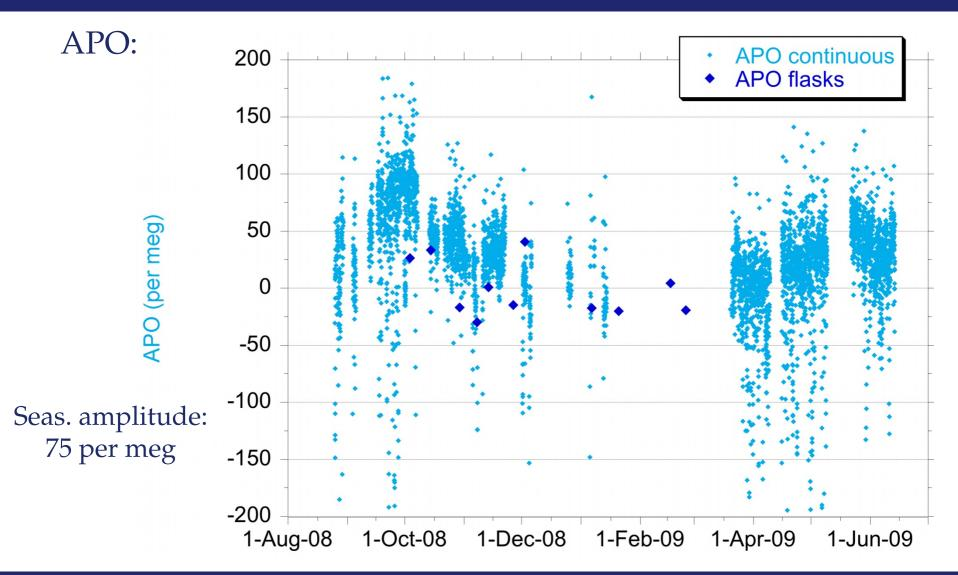
Small scale events:





- Huge, fast changing O₂ signal
- Little cloud cover, high solar irradiance
- Since there is no concurrent CO₂ signal, most effects can be ruled out immediately
- No use of liquid N₂ and (thermal) fractionation is unlikely since signal does not fit temperature/cloud cover
- Signal does fit wave period measurements at F3
- Therefore likely marine O₂ uptake:
- Signal corresponds to a marine undersaturation of 10%





Discussion

- The measurement system does yield important observations, but needs improvement in measurement precision
- Improvements can be achieved by: shorter flushing by minimizing volumes of e.g. air drying system and increasing the amount of working cylinders

Conclusion

- Continuous observations are available since one year.
- Flasks have been filled during 2006-2009, this data is presented at ICDC8, poster session T1-059.
- F3 is an ideal location for atmospheric observations in the North Sea area, since it is at the boundary of the shallower southern North Sea and the deeper northern part. The shallower part is a CO₂ source in summer whereas the deeper part is a sink for CO₂.

Thanks for your attention!



Questions?

Comments to AMTD can be submitted until 1 October

CIO is looking for PhD student to continue measurements at F3



9 September 2009

References

- Neubert, R. E. M., Spijkervet, L. L., Schut, J. K., Been, H. A., and Meijer, H. A. J.: A computer-controlled continuous air drying and flask sampling system, J. Atmos. Ocean. Technol., 21, 651–659, 2004.
- Patecki, M. and Manning, A. C.: First results from shipboard atmospheric O2 and CO2 measurements over the North Atlantic Ocean, OCEANS 2007 – Europe, Aberdeen, UK, 18-21 June 2007, 2007.
- Stephens, B. B., Bakwin, P. S., Tans, P. P., Teclaw, R. M., and Baumann, D. D.: Application of a differential fuel-cell analyzer for measuring atmospheric oxygen variations, J. Atmos. Ocean.15 Technol., 24, 82–94, doi:10.1175/JTECH1959.1, 2007.
- Thompson, R. L., Manning, A. C., Lowe, D. C., and Weatherburn, D. C.: A ship-based methodology for high precision atmospheric oxygen measurements and its application in the Southern Ocean region, Tellus B, 59, 643–653, 2007.